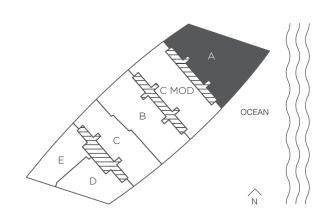




RESIDENCE A (3RD FLOOR) 4 BEDROOMS + SERVICE / 5.5 BATHS

INTERIOR AREA	3,640 SQ. FT.	338.17 SQ. M.
TERRACE AREA	1,357 SQ. FT.	125.20 SQ. M.
TOTAL RESIDENCE	4.997 SQ. FT.	463.27 SQ. M.

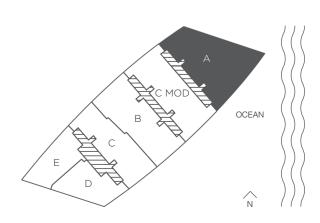




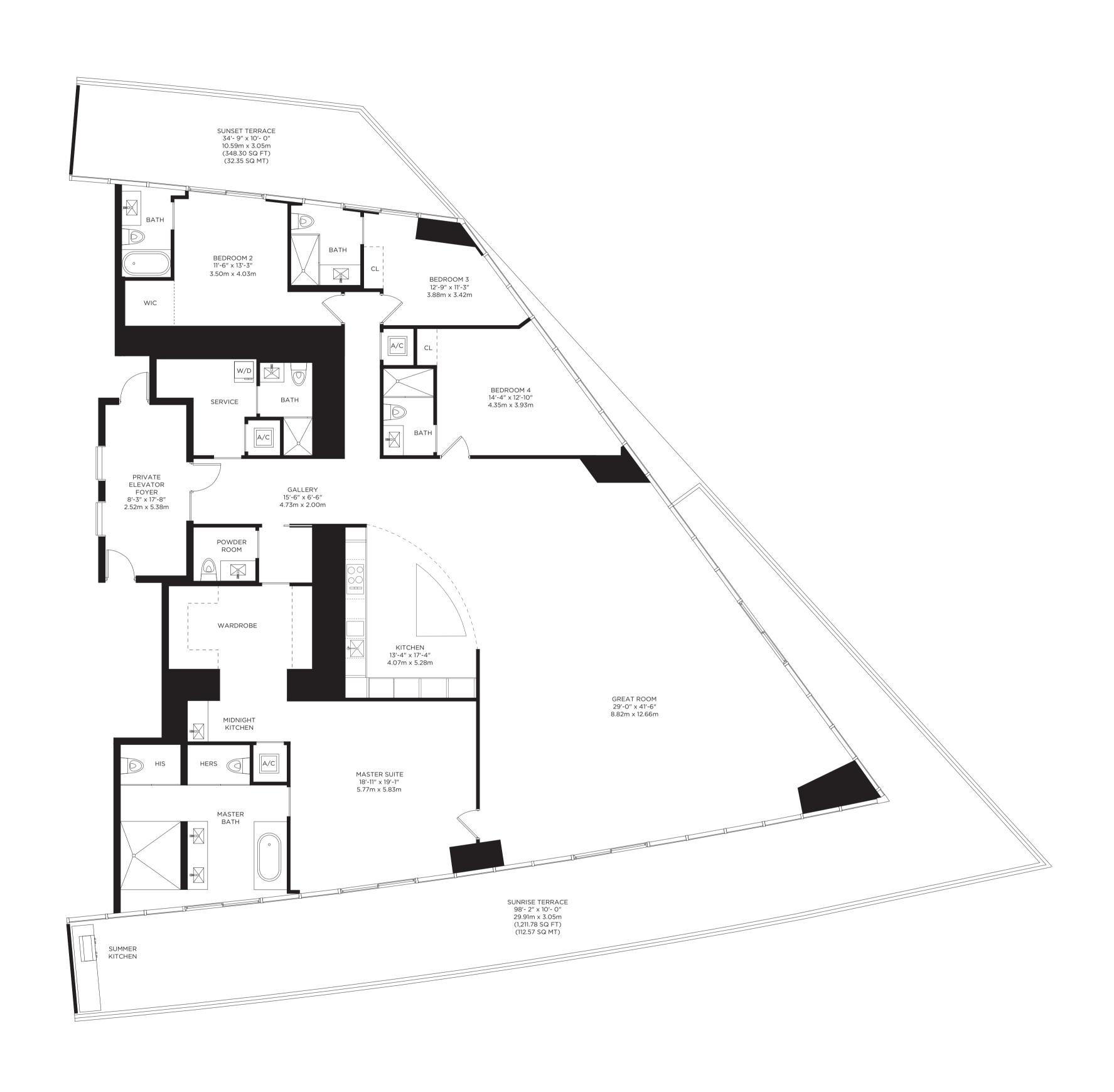


RESIDENCE A (28TH FLOOR) 4 BEDROOMS + SERVICE / 5.5 BATHS

INTERIOR AREA	3,891 SQ. FT.	361.48 SQ. M.
TERRACE AREA	1,450 SQ. FT.	134.72 SQ. M.
TOTAL RESIDENCE	5.341 SQ. FT.	496.20 SQ. M.

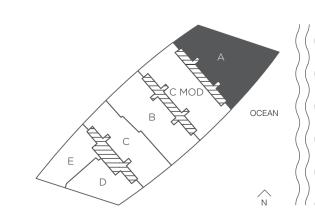




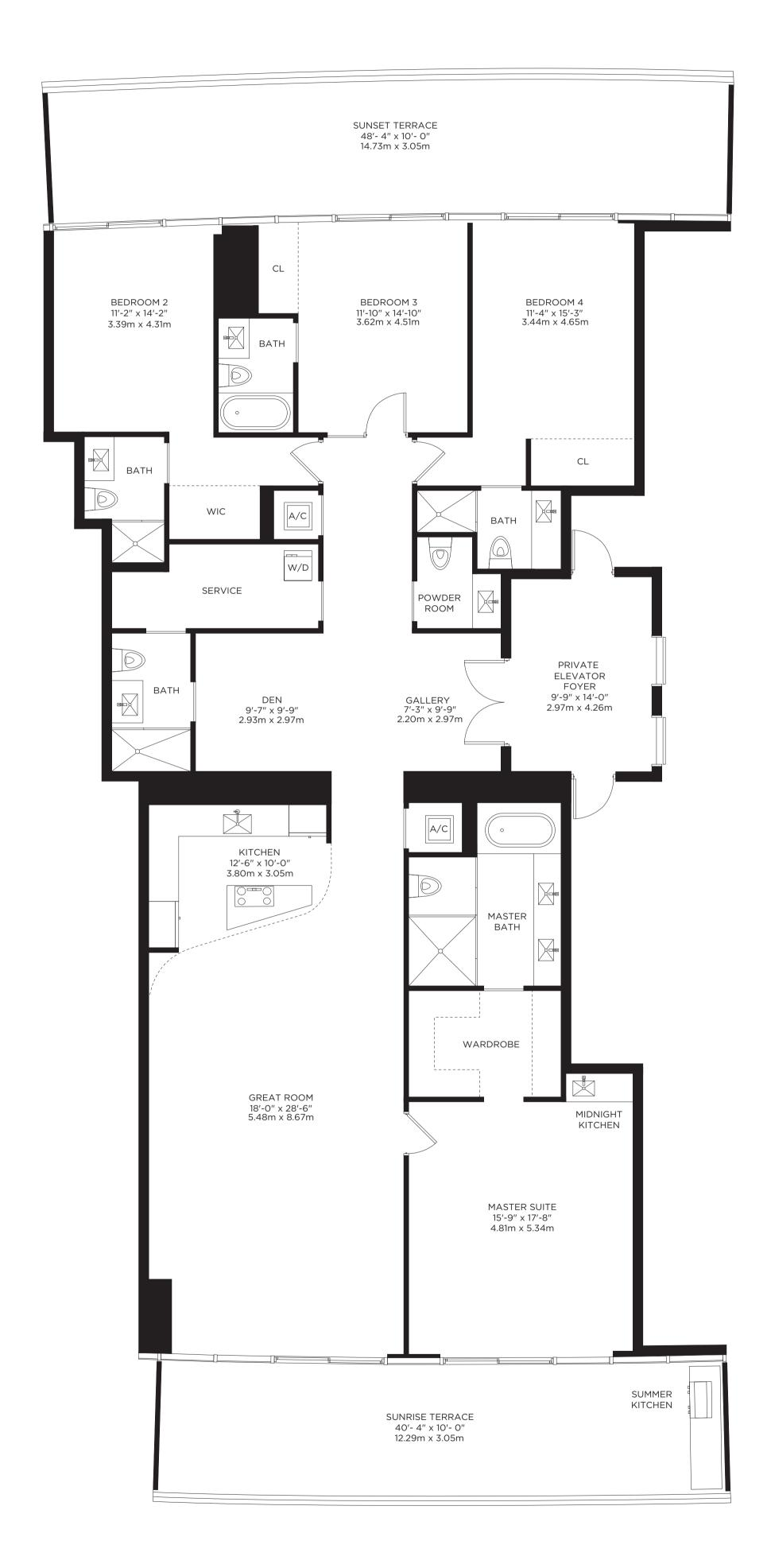


RESIDENCE A (53RD FLOOR) 4 BEDROOMS + SERVICE / 5.5 BATHS

INTERIOR AREA	4,150 SQ. FT.	385.54 SQ. M.
TERRACE AREA	1,560 SQ. FT.	144.92 SQ. M.
TOTAL RESIDENCE	5,710 SQ. FT.	530.47 SQ. M.

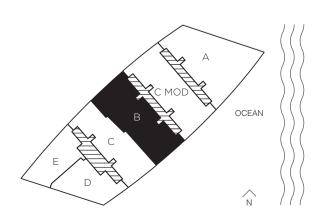






RESIDENCE B 4 BEDROOMS + DEN + SERVICE / 5.5 BATHS

INTERIOR AREA	3,176 SQ. FT.	295.06 SQ. M.
TERRACE AREA	886 SQ. FT.	82.31 SQ. M.
TOTAL RESIDENCE	4,062 SQ. FT.	377.37 SQ. M.

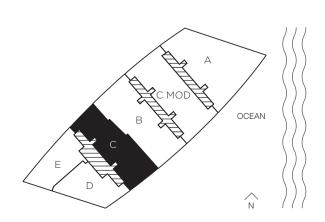






RESIDENCE C 3 BEDROOMS + DEN / 3.5 BATHS

INTERIOR AREA	2,716 SQ. FT.	252.32 SQ. M.
TERRACE AREA	765 SQ. FT.	71.07 SQ. M.
TOTAL RESIDENCE	3,481 SQ. FT.	323.40 SQ. M.

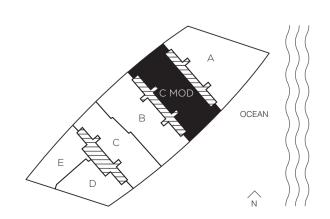






RESIDENCE C MOD 3 BEDROOMS + DEN + SERVICE / 5.5 BATHS

INTERIOR AREA	3,050 SQ. FT.	283.35 SQ. M.
TERRACE AREA	969 SQ. FT.	90.02 SQ. M.
TOTAL RESIDENCE	4,019 SQ. FT.	373.37 SQ. M.

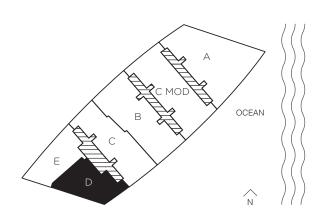






RESIDENCE D (3RD FLOOR) 2 BEDROOMS + DEN / 2.5 BATHS

INTERIOR AREA	1,796 SQ. FT.	166.85 SQ. M.
TERRACE AREA	414 SQ. FT.	38.46 SQ. M.
TOTAL RESIDENCE	2,330 SQ. FT.	207.17 SQ. M.

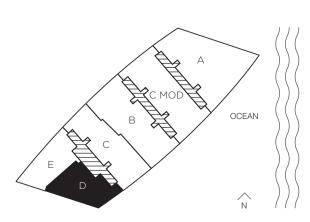




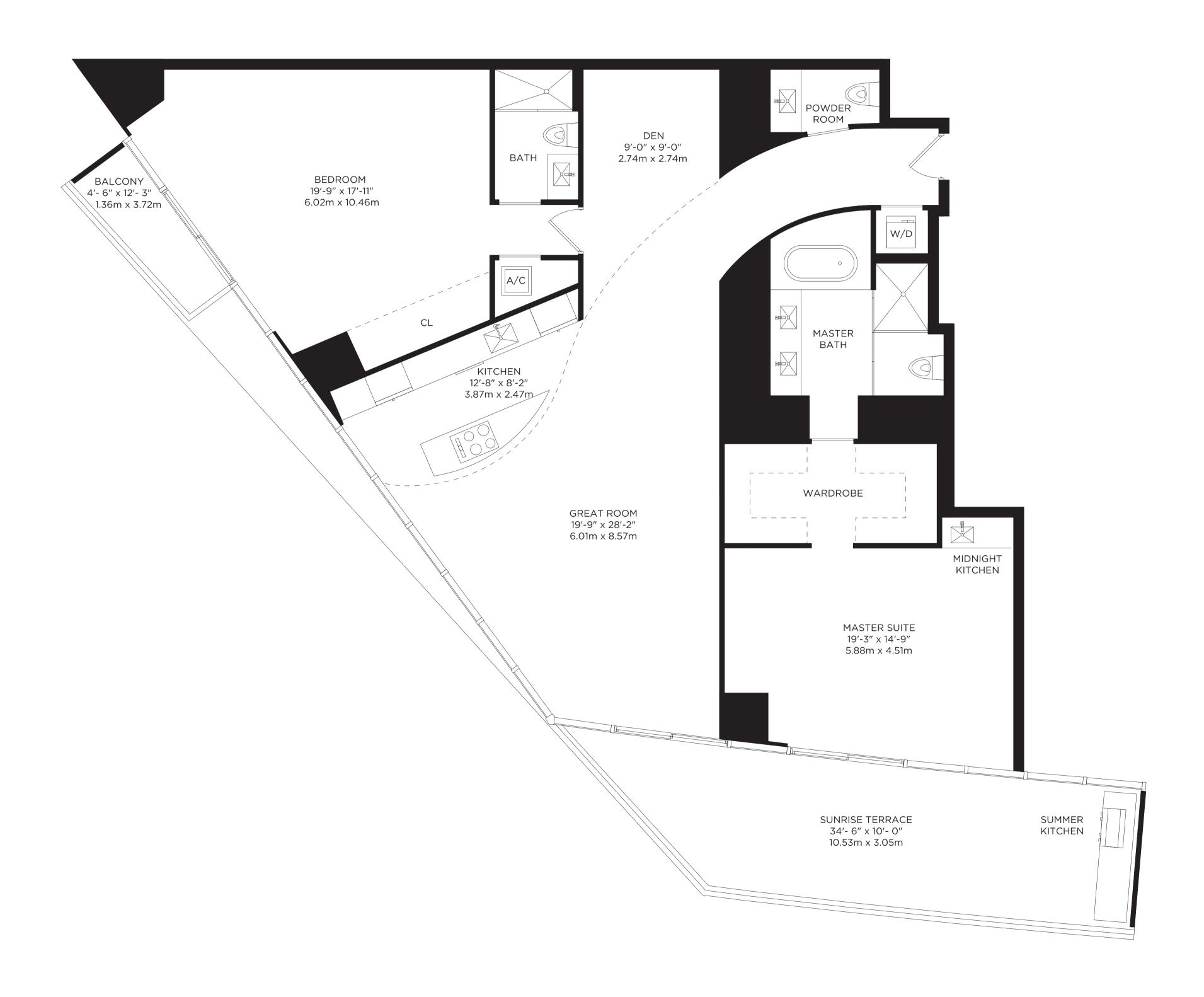


RESIDENCE D (28TH FLOOR) 2 BEDROOMS + DEN / 2.5 BATHS

INTERIOR AREA	1,920 SQ. FT.	178.37 SQ. M.
TERRACE AREA	411 SQ. FT.	38.18 SQ. M.
TOTAL RESIDENCE	2,331 SQ. FT.	216.55 SQ. M.

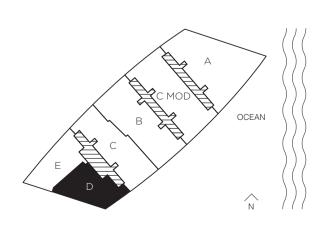




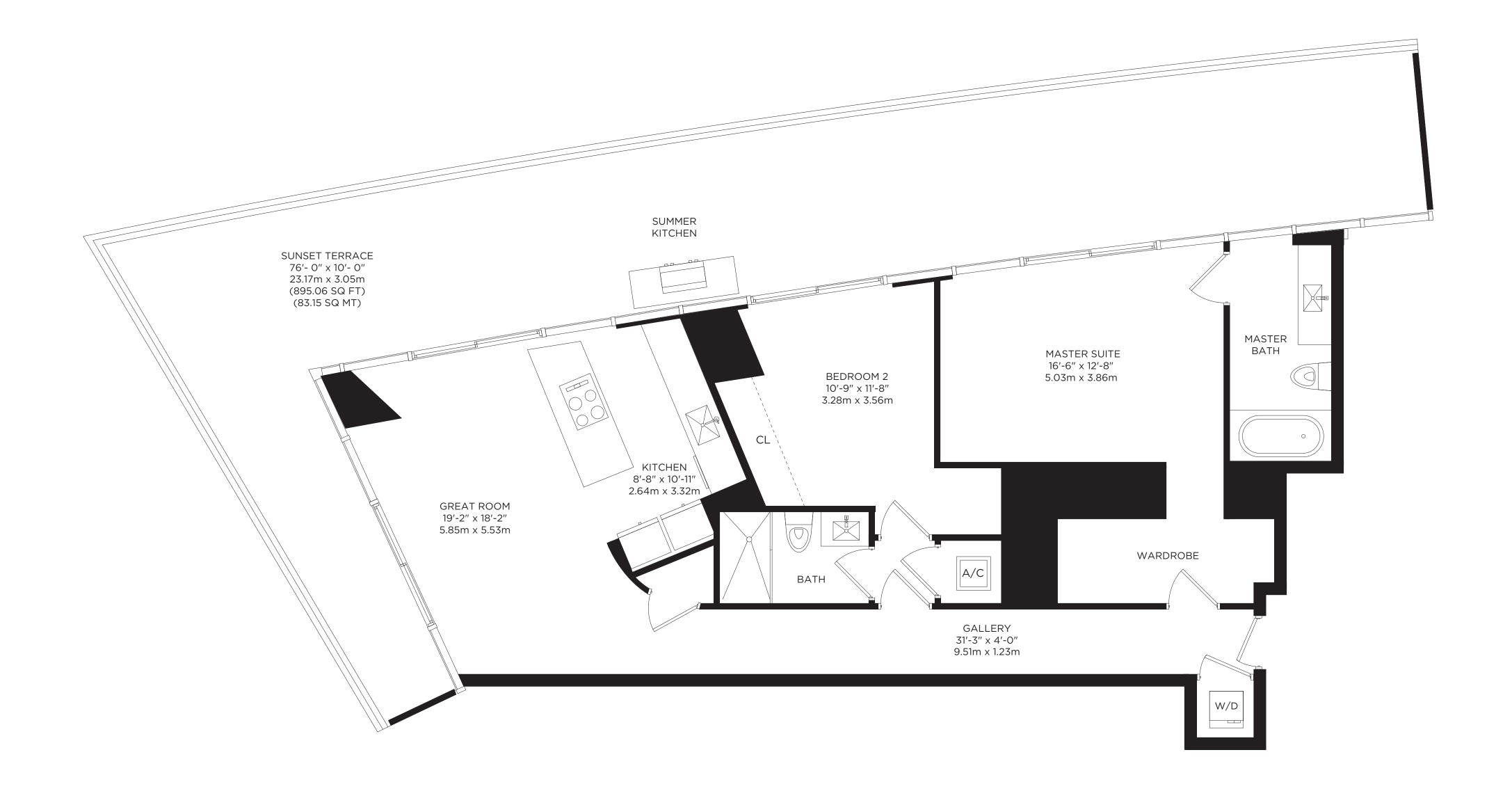


RESIDENCE D (53RD FLOOR) 2 BEDROOMS + DEN / 2.5 BATHS

INTERIOR AREA	2,065 SQ. FT.	191.84 SQ. M.
TERRACE AREA	400 SQ. FT.	37.16 SQ. M.
TOTAL RESIDENCE	2,465 SQ. FT.	229.01 SQ. M.

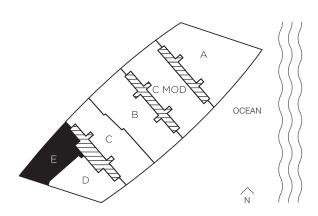




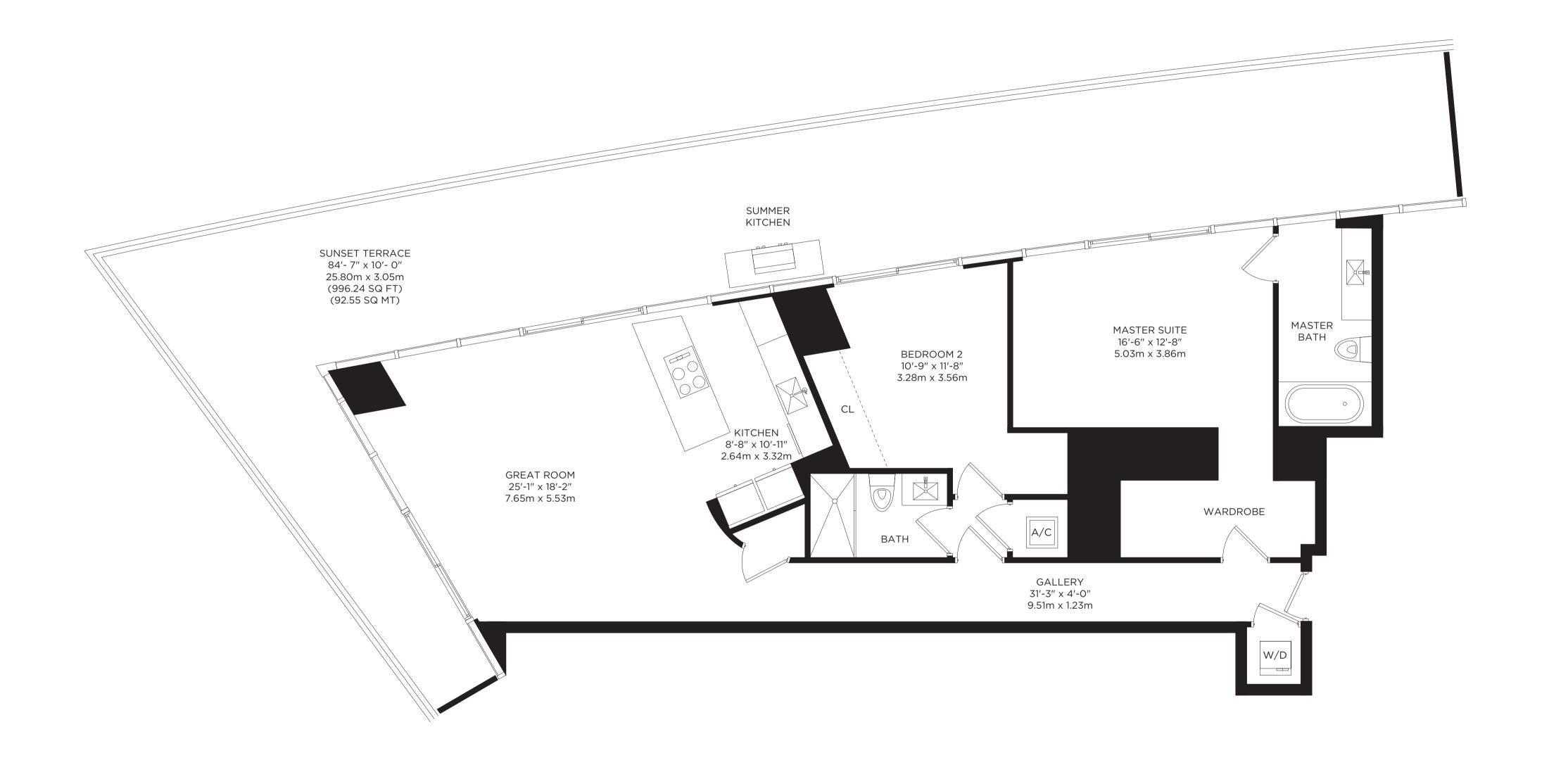


RESIDENCE E (3RD FLOOR) 2 BEDROOMS / 2 BATHS

INTERIOR AREA	1,326 SQ. FT.	123.18 SQ. M.
TERRACE AREA	898 SQ. FT.	83.42 SQ. M.
TOTAL RESIDENCE	2,224 SQ. FT.	206.61 SQ. M.

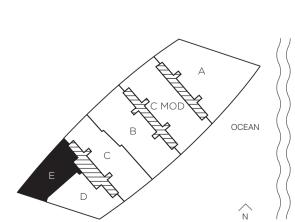




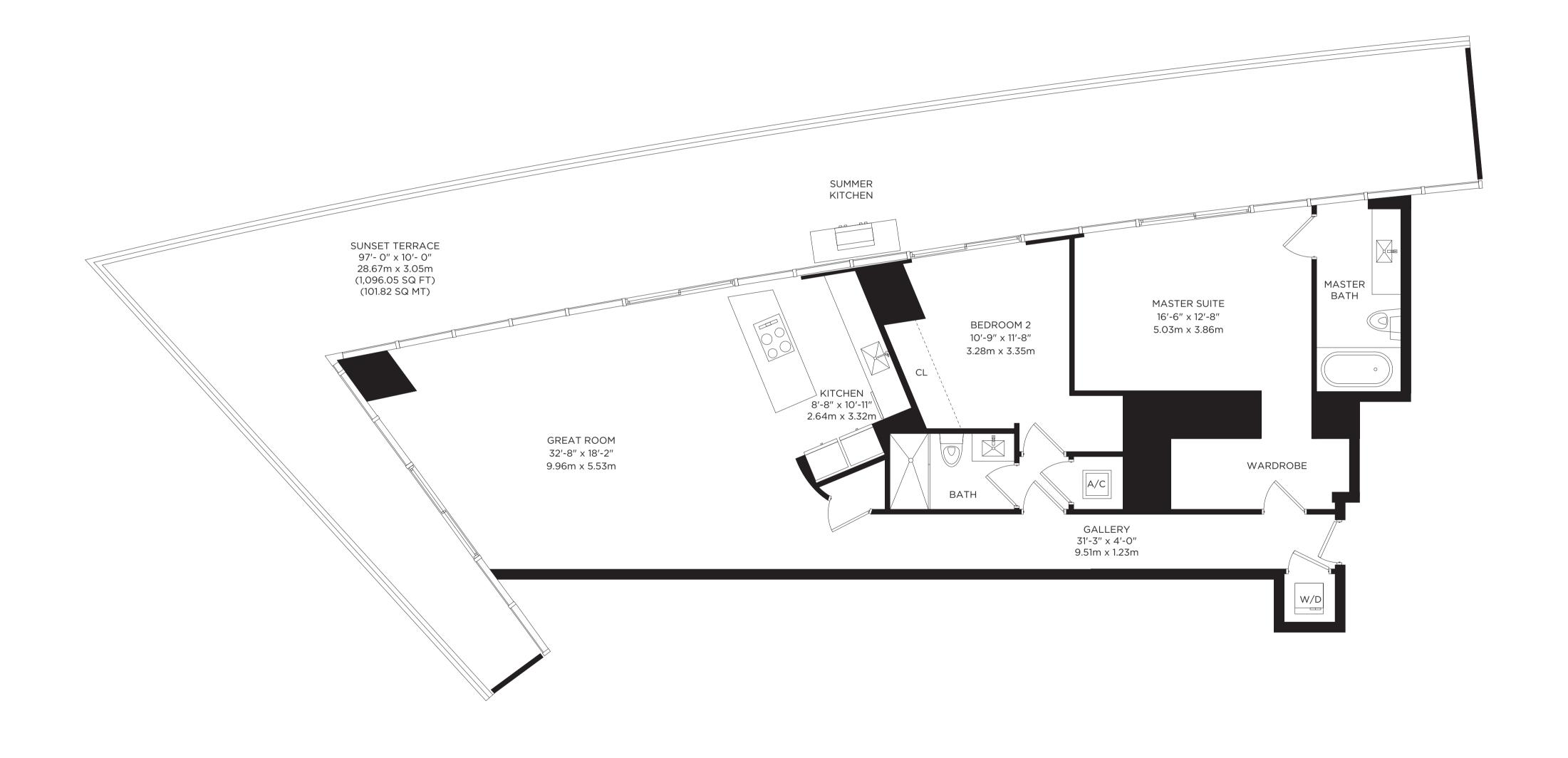


RESIDENCE E (28TH FLOOR) 2 BEDROOMS / 2 BATHS

INTERIOR AREA	1,443 SQ. FT.	134.06 SQ. M.
TERRACE AREA	996 SQ. FT.	92.53 SQ. M.
TOTAL RESIDENCE	2,439 SQ. FT.	226.59 SQ. M.







RESIDENCE E (53RD FLOOR) 2 BEDROOMS / 2 BATHS

INTERIOR AREA	1,567 SQ. FT.	145.58 SQ. M.
TERRACE AREA	1,123 SQ. FT.	104.33 SQ. M.
TOTAL RESIDENCE	2,690 SQ. FT.	249.90 SQ. M.

